March 2019 Monthly Operations Report











Table of Contents

1.0	Volumes and Lane Usage	3
2.0	Revenues	
3.0	Operational Incidents, Issues, and Closures	5
4.0	Mean Time Between Failure (MTBF) and Mean Time to repair (MTTR)	8
5.0	Hybrid Utilization	8
TABL		
Table	le 1 – Monthly Traffic Summaries	4
	le 2 – Managed Lanes Closures to Date	
Table	le 3 – ETCS Issues per CA Schedule 6 Appendix 6-2	7
Table	le 4 - Status of Noncompliance Categories	7
Table	le 5 – Mean Time Between Failure & Mean Time To Repair	8
Table	le 6 – Hybrid Utilization	8
FIGU	JRES	
Figur	re 1 – Monthly Traffic Distribution	4
Figur	re 2 – Daily Traffic Counts	5





INTRODUCTION

Pursuant to Schedule 6, Section 1.8.2(a) of the Concession Agreement, Plenary Roads Denver ("PRD") is required to submit a monthly report covering all essential statistics related to the Managed Lanes. The following data covers the month of March 2019. Operationally, March was a positive month. Several routine maintenance tasks were completed, there were minimal incidents to maintained elements, and traffic volumes were consistent with expectations.

1.0 VOLUMES AND LANE USAGE

Over the last several months as more commuters use the transponders for either ExpressToll™ (AVI) or HOV travel, License Plate (LPT) transactions have consistently decreased as a percentage of total traffic volume. The total monthly gantry traffic volume for March 2019 in the I-25 Central and US 36 Managed Lanes was 271,872 and 1,273,828, respectively.

The table below provides the monthly summary for each Managed Lanes roadway, along with a detailed breakdown of weekday volumes. For reference, the AM Peak Period is considered to be weekdays from 6:45 am – 8:45 am. The PM Peak Period is considered to be, weekdays, from 4:15pm – 5:45pm. It should be noted, that the I-25 Managed Lane traffic reflects traffic counts from a single gantry and US 36 Managed Lane counts reflect fourteen gantries, seven gantries in each direction. Therefore, US 36 data will indicate far greater traffic counts that are not comparative to those of I-25.

The following charts depict the distribution of traffic by type (Figure 1) and the daily traffic counts (Figure 2) and for the month.

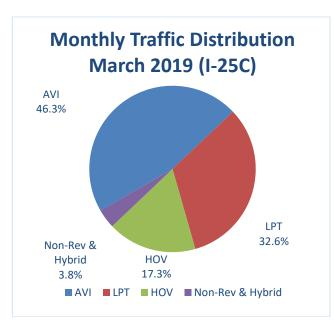
	Traffic Summary (US 36)														
	AVI	LPT	HOV	Non-Rev & Hybrid	Total	Hybrid									
Total Monthly Traffic	726,403	307,542	202,891	36,992	1,273,828	3,503									
Maximum Weekday Traffic	42,355	17,135	8,363	1,917	68,985	221									
Average Weekday Traffic	31,964	12,813	7,177	1,629	53,583	148									
Average Hourly AM Peak Traffic	4,701	1,635	871	217	7,424	N/A									
Average Hourly PM Peak Traffic	5,029	1,841	983	196	8,049	N/A									





Traffic Summary (I-25C)														
	AVI	LPT	HOV	Non-Rev & Hybrid	Total	Hybrid								
Total Monthly Traffic	125,795	88,734	47,133	10,210	271,872	830								
Maximum Weekday Traffic	7,685	5,732	2,222	522	15,143	56								
Average Weekday Traffic	5,509	3,836	1,832	448	11,177	36								
Average Hourly AM Peak Traffic	750	595	275	61	1,620	N/A								
Average Hourly PM Peak Traffic	748	428	230	66	1,406	N/A								

Table 1 - Monthly Traffic Summaries



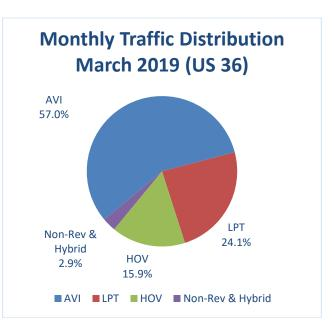
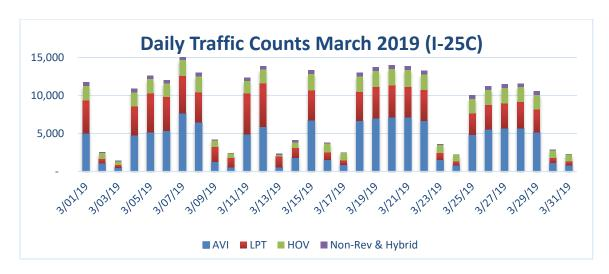


Figure 1 – Monthly Traffic Distribution







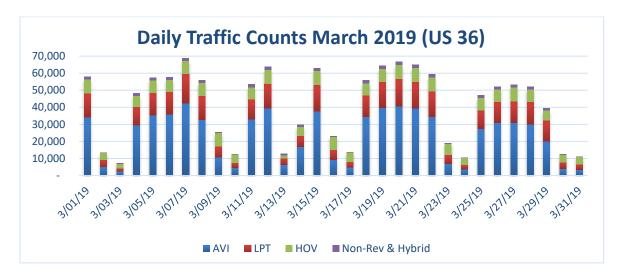


Figure 2 - Daily Traffic Counts

2.0 REVENUES

During the month of March 2019, PRD collected \$681,469 and \$701,556 from users of the I-25 Central and US36 Managed Lanes, respectively. For purposes of this report, revenues are recognized at the time of collection, which is typically sometime after they have been incurred for those customers who are billed based on their license plate. For example, if a single-occupant vehicle uses the lanes in October but pays in January, the associated revenue is attributed to January.

3.0 OPERATIONAL INCIDENTS, ISSUES, AND CLOSURES

The project had numerous routine debris removals, lighting incidents, guardrail incidents, sign incidents, and graffiti control during the month. The routine lighting, guardrail, roadway markings and sign incidents are all planned for repair within the allowable response period and several previously identified lighting incidents were repaired. All incidents were responded to and rectified within the allowable timeframes.

Date	Start	Stop	Duration
July 3, 2018	15:42	16:20	0:38
July 6, 2018	11:08	12:55	1:47
July 16, 2018	10:09	10:52	0:43
July 20, 2018	15:40	16:32	0:52
July 24, 2018	15:15	16:04	0:49
August 9, 2018	09:25	11:04	1:39
August 10, 2018	16:39	18:11	1:33





August 16, 2018	09:20	10:07	0:47
August 20, 2018	06;45	07:17	0:32
August 21, 2018	17:30	17:56	0:26
August 30, 2018	09:16	10:37	1:21
September 4, 2018	17:15	17:52	0:37
September 9, 2018	02:39	03:10	0:31
September 19, 2018	06:35	07:09	0:34
September 19, 2018	17:23	18:40	1:17
September 20, 2018	10:31	12:18	1:47
September 26, 2018	15:45	16:21	0:36
October 10, 2018	08:26	08:52	0:26
October 17, 2018	06:50	07:39	0:49
October 17, 2018	07:58	08:29	0:31
October 26, 2018	07:03	07:41	0:38
October 31, 2018	08:48	09:40	0:52
November 7, 2018	18:13	18:51	0:38
November 8, 2018	07:50	08:29	0:39
November 30, 2018	17:32	17:58	0:26
December 4, 2018	08:07	08:52	0:45
December 10, 2018	07:35	08:35	1:00
December 19, 2018	09:55	10:28	0:33
December 19,2018	18:45	19:37	0:52
December 31, 2018	14:55	15:25	0:30
January 4, 2019	18:15	19:10	0:55
January 18, 2019	10:50	11:56	1:06
January 18, 2019	12:05	13:08	1:03
January 23, 2019	08:04	08:32	0:28
January 23,2019	15:50	16:38	0:48
January 23,2019	17:08	18:16	1:08
January 25, 2019	16:26	17:06	0:40
January 25, 2019	07:48	08:32	0:44
January 31, 2019	16:31	17:14	0:43
February 1, 2019	08:18	09:03	0:43
February 6, 2019	07:03	07:33	0:30





February 11, 2019	16:22	17:02	0:40
February 14, 2019	08:20	09:07	0:47
February 19, 2019	17:27	18:30	1:03
February 21, 2019	15:47	16:21	0:34
February 26,2019	07:02	07:50	0:48
February 28, 2019	09:02	09:30	0:28
March 4, 2019	15:52	16:15	0:23
March 7, 2019	16:27	17:22	0:55
March 12, 2019	18:20	19:10	0:50
March 13, 2019	06:52	07:43	0:51
Total			40 hours 18 minutes
Remaining Closure Hours Available (Ref: CA 29.7)			0 hours 0 minutes

Table 2 – Managed Lanes Closures to Date

The table below provides a listing of ETCS items recorded this month, consistent with Appendix 6-2 of Schedule 6.

Element ID	Cat	Element	Performance Item	PRD Notified	Contractual Cure Period	Cure Achieved
None						

Table 3 – ETCS Issues per CA Schedule 6 Appendix 6-2

The table below provides a status of all Noncompliance categories in accordance with paragraph 1.2 of Schedule 10.

Non- compliance Location	Nature	Cause	Cure Date	Uncured Non- compliance Point	Unexpired Non- compliance Point	365 Day Expiration Date	1095 Day Expiration Date
Promenade West Toll Point	Incorrect toll schedule	Incorrect Toll Schedule was applied during a software update on 3/7/16	3/16/16 (Period II) Customer Accounts Corrected	0	3	3/16/17	3/16/19

Table 4 – Status of Noncompliance Categories





4.0 MEAN TIME BETWEEN FAILURE (MTBF) AND MEAN TIME TO REPAIR (MTTR)

Mean Time Between Failure (MTBF) and Mean Time To Repair (MTTR) data is provided in the table below. Only Maintained Elements that were repaired during the reporting period and had a failure type breakdown are listed in the table. We consider a breakdown to be a failure when the element cannot be used for its intended purpose until repaired.

Maintained Element	Mean Time Between Failure (MTBF) (Hours)	Mean Time To Repair (MTTR) (Hours)
None	N/A	N/A

Table 5 – Mean Time Between Failure & Mean Time To Repair

5.0 HYBRID UTILIZATION

Total Hybrid Trips I-25 Central 830								
I-25 Central	830							
US 36	3,503							

Table 6 – Hybrid Utilization

Fuel-efficient "Hybrid" vehicles are permitted to access the Express Lanes free of charge, regardless of occupant numbers, provided that they have obtained a permit from CDOT, obtained a Hybrid transponder from E-470, and display an E-470 Hybrid decal on the vehicle's windshield.





OPERATIONS AND MAINTENANCE MONTHLY REPORT MARCH 2019

US 36 and I-25 Express Lanes Project



Prepared for:

Plenary Roads Denver, LLC 1700 Lincoln Street, Suite 3000 Denver, CO 80203

Attention: Mr. Christian Guevara, PE

Prepared By:

Ferrovial Services 10525 West 120th Avenue Broomfield, CO 80021 United States of America

Justin Doles, PE Project Manager





OPERATIONS AND MAINTENANCE — MONTHLY REPORT MARCH 2019 US 36 and I-25 Express Lanes Project

Revision	Date	Approved
Rev. 0	04/08/2019	lat De

This report titled *Operations and Maintenance Monthly Report, March 2019* has been prepared by Ferrovial Services for the exclusive use of Plenary Roads Denver, LLC (PRD). No other party is an intended beneficiary of this report or the information, opinions, and conclusions contained herein. Any use by any party other than PRD of any of the information, opinions, or conclusions is the sole responsibility of said party. The use of this report shall be at the sole risk of the user regardless of any fault or negligence of PRD or Ferrovial Services.

The information and analyses contained herein have been completed to a level of detail commensurate with the objectives of the assignment and in light of the information made available to Ferrovial Services at the time of preparation. This report and its supporting documentation have been reviewed and/or checked for conformance with industry-accepted norms. To the best of the information and belief of Ferrovial Services, the information presented in this report is accurate to within the limitations specified herein.

This report is Ferrovial Services pdf file: OM Monthly Report March 2019.pdf. Any reproductions or modifications of this report are uncontrolled and may not be the most recent revision.





The O&M Monthly Report contains all relevant information for the month of March 2019. Ferrovial Services continues ongoing and preventive maintenance activities for the I-25 and US36 Managed Lanes Project.

Ferrovial Services Commitment to Safety

Ferrovial Services conducted weekly toolbox talk meetings during the month. The purpose of the tool box talks is to cover important safety items that relate to the project such as near misses, "better ways" as to how safety is conducted for the Project, and discussion on safety procedures for maintenance activities. In addition to the toolbox talks, Ferrovial Services conducts a weekly progress meeting. This is a forum for feedback from staff on Operations, Incident Response, and Maintenance activities.

Toolbox Talks this month included:

- Workplace Violence
- Prevent Workplace Violence
- Extension Cord Safety
- Be A Safety Lookout
- Prepare for Active Shooters

A. Summary of the Planned Maintenance Activities for the Upcoming Month – April 2019

Ferrovial Services has identified the upcoming planned maintenance activities as described in Table 1.7.1.3 of The Maintenance Management Plan. These activities include preventative and routine maintenance in order to successfully operate and maintain the Project. A listing of the planned maintenance activities for the month of April 2019 is included below.





FIG. A-1 Planned Maintenance Activities for April 2019

X – INDIC	ATES THE DAY TH	HE TASK	IS P	PLANNED.																												
Performance Standard Identification Number (Table 6.1)	Work Activity- Description	Frequency	1	Apr-19									25	26	27	28	29	30														
			M	Т	W	Т	F	S	S	M	Т	W	Т	F	S	S	M	Т	W	Т	F	S	S	М	Т	W	Т	F	S	S	M	Т
ML-1	MAINTENANCE PATROL	Daily	x	х	x	x	x			х	x	x	x	x			x	x	x	x				x	x	x	x	x			x	x
ML-1	FLEXIBLE PAVEMENT OBSERVATION / REPAIR	F-52		х							x							x							x							x
ML-1	RIGID PAVEMENT OBSERVATION / REPAIR	F-52		х							х							x							x							x
ML-10	CRACK SEALING	F-1								х	х	х	х	х			х	х	х	х												
ML-9	CONCRETE SEALING	F-1								х	х	х	х	х										х	x	х	х	х				
ML-4	DELINEATORS & MARKERS OBSERVE / CLEAN / REPAIR	F-12	х														х															
ML-2	DRAINAGE (INLET) OBSERVE/ CLEAN / REPAIR	F-12	х							х							х							х							х	
ML-2	DRAINAGE (PIPE/CULVERT) OBSERVE / CLEAN / RPR	F-12	х							х							х							х							х	
ML-5.1	GUARDRAIL, SAFETY BARRIER				х	х				х																						
ML-6	SIGN OBSERVATION / REPAIR	F-52					х							х						х								х				
ML-8	STREET LIGHTING OBSERVATION / REPAIR	F-52	х																													
ML-8	ELECTRICAL SUPPLY INSPECTION / REPAIR	F-12	х																													
ML-8	ACCESS PANEL OBSERVATION / REPAIR	F-12	х																													
ML-10	HERBICIDE & WEED CONTROL MAINTENANCE	F-52				х							х						х								х					
ML-12	GRAFFITI OBSERVATION / REMOVAL	F-52		х							х							х							х							х
ML-14	MECHANICAL ROAD SWEEPING	F-12															х	х	х	х												
ML-14	LITTER OBSERVATION / REMOVAL	Daily	х	х	х	х	х			х	х	х	х	х			х	х	х	х				х	х	х	х	х			х	х
	REVERSIBLE LANE OPERATIONS	Daily	х	х	х	х	х			х	х	х	х	х			х	х	х	Х	х			х	x	х	х	х			x	х
	GATE MAINTENANCE & REPAIR		х							х							х							х								

Frequency of Activity:

Daily - Daily Activity F-52 – Weekly Activity F-2 – Semi-Annual Activity F-4 – Quarterly Activity

F-12 – Monthly Activity F-1 – Annual Activity







B. Summary of Performed and Completed Maintenance Activities

Fig. B-1 Performed and Complete Maintenance Activities for March 2019

X Indicates the o	lav of the	moi	nth i	that	the	task	wa	s co	mpl	etea	<u>'. </u>																					
Work Activity	Frequency	Mar-19																														
		1	2	3	4	5	6	7	8	9	10	11	12	13	14	15	16	17	18	19	20	21	22	23	24	25	26	27	28	29	30	31
		F	S	S	М	Т	W	Т	F	S	S	M	Т	W	Т	F	S	S	M	Т	W	Т	F	S	S	М	Т	W	Т	F	S	S
MAINTENANCE PATROL	Daily	x			x	x	x	X	X			X	X	X	X	X			x	x	X	X	x			X	x	X	X	X		
FLEXIBLE PAVEMENT OBSERVATION / REPAIR	F-52				х							х							Х							х						
RIGID PAVEMENT OBSERVATION / REPAIR	F-52				X							X							X							Х						
CRACK SEALING	F-1						X																									
DELINEATORS & MARKERS OBSERVE / CLEAN / REPAIR	F-12							x							х							X							Х			
DRAINAGE (INLET) OBSERVE/ CLEAN / REPAIR	F-12															X																
DRAINAGE (PIPE/CULVERT) OBSERVE / CLEAN / RPR	F-12															X																
GUARDRAIL, SAFETY BARRIER					X							X							X							х						
IMPACT ATTENUATORS					х							X							X							x						
SIGN OBSERVATION / REPAIR	F-52					X							X							x							x					
STREET LIGHTING OBSERVATION / REPAIR	F-52					X							X							х							X					
ELECTRICAL SUPPLY INSPECTION / REPAIR	F-12																													X		
ACCESS PANEL OBSERVATION / REPAIR	F-12																													X		
GRAFFITI OBSERVATION / REMOVAL	F-52				х							х							x							x						
MECHANICAL ROAD SWEEPING	F-12																		X	х	X	X										
LITTER OBSERVATION / REMOVAL	Daily				X	X	X	X	х			X	X	X	X	X			X	X	X	X	X			X	X	X	X	X		
SAND STORAGE DOME MAINTENANCE	F-1						X																									
REVERSIBLE LANE OPERATIONS	Daily				х	X	X	х	x			х	X	X	X	X			Х	х	X	X	X			x	X	X	X	X		





Fig. B-2 Work Accomplished This Month

Activity	Actual Work
152 Asphalt Pavement Surface Rpr (YD2)	61.5
153 Concrete Pavemnt Surface Rpr (YD2)	1.5
157 Hnd Crck Seal Rigid Pave (LF)	100
162 Surface Shldr Rprs (SY)	1,200
210 Slope Repairs (YD3)	220
214 Concrete Rpr Barrier Wall (LF)	50
218 Debris in Roadway (HR)	23
218 Litter Barrel Trash Cleanup (YD3)	17
220 Sweeping (Mech) (MI)	120
222 Sweeping - Hand (HR)	44.5
301 Misc Sign Maint (EA)	65
304 Del Post Maint (EA)	1140
314 Reversible Lane Ops (HR)	241
316 Attenuator Maint (EA)	1
329 Courtesy Assistance (HR)	409.5
364 Bridge Joint Mnt Cln/Rpr (LF)	160
402 Snow Plowing & Materials (MI)	960
402 Snow Yard Maint (HR)	24
540 Graffiti Removal (SF)	19

C. Summary of Planned Maintenance that was Not Completed for the Month

Ferrovial Services completed all scheduled maintenance activities for the period of March, 2019. Frequencies and/or actual date of the month of some activities may have been adjusted based on actual conditions.

D. Summary of the Maintenance Activities and Results Performed for the Month Beyond Planned Maintenance

A summary of unplanned maintenance activities provided below:

Snow and Ice Control:

Precipitation Event Start		Equipment	t Deployed	Precipitatio	n Event End	Service L Achieve	-	Service Level "B" Achieved in GP		
3/2/2019	12:20	3/2/2019	03:50	3/4/2019	06:35	3/4/2019	05:15	3/4/2019	05:15	
3/6/2019	21:00	3/6/2019	21:00	3/7/2019	09:20	3/7/2019	03:10	3/7/2019	03:10	
3/13/2019	09:55	3/13/2019	09:45	3/14/2019	03:00	3/13/2019	15:20	3/13/2019	15:20	
3/30/2019	01:55	3/29/2019	23:10	3/30/2019	08:15	3/30/2019	00:20	3/30/2019	00:20	

Courtesy Patrol: None

Hazardous Materials Incidents: None







E. Operating Contractor's Incident Response Logs Related to Maintenance Activities

This section provides a summary of Ferrovial Services performance related to the Performance and Measurement Criteria listed in Appendix 6-1.1 of the Operating Contract.

The table below provides a listing of items recorded this month:

Element	Deceriosis	Lasciico	DDC Nadicia	Response to Defects Category 1 Category 2							
Category	Description	Location	BRS Notified			Category 2					
				Hazard Mitigation	Permanent Remedy	Permanent Repair					
CDC 4	Sign	US36	1/12/2019	NI/A	N/A	Reqd: 6 Months Respd: 3/27/2019 14:40					
GP6.1	(Impact Damage)	MP 49.4 WB	09:10:00	N/A	IVA						
	-					Actual: 2.47 Months					
GP8.1	Light Pole	US36	2/11/2019	N/A	N/A	Reqd: 6 Months					
GP8.1	(Impact Damage)	MP 39.3 EB	09:05:00	IVA	IVA	Respd:					
						Actual: In Progress					
0004	Sign	US36	2/20/2019	N//	21/2	Reqd: 6 Months					
GP6.1	(Impact Damage)	MP 37.4 EB	09:10:00	N/A	N/A	Respd:					
						Actual: In Progress					
	Sign	US36	2/23/2019			Reqd: 6 Months					
GP6.1	(Impact Damage)	MP 43.1 EB	06:05:00	N/A	N/A	Respd:					
	` ' ' ' '					Actual: In Progress					
	Debris	US36	3/1/2019	Reqd: 1 Hours		_					
GP1.1	(Cleared Carpet from	MP 52.0 WB	10:25:00	Respd: 3/1/2019 11:10	N/A	N/A					
	Lanes)	02.02	10.20.00	Actual: 0.75 Hours							
	Sign	US36	3/1/2019			Reqd: 6 Months					
GP6.1	(Impact Damage)	MP 54.8 WB	11:41:00	N/A	N/A	Respd:					
	` ' ' ' '	IVII 04.0 VVD	11.41.00			Actual: In Progress					
	Debris	US36	3/1/2019	Reqd: 1 Hours							
GP1.1	(Debris Reported,	MP 44.0 WB	15:58:00	Respd: 3/1/2019 16:34	N/A	N/A					
	Nothing Found)	IVII 44.0 VVD	10.00.00	Actual: 0.60 Hours							
	Debris	US36	3/6/2019	Reqd: 1 Hours							
GP1.1	(Cleared Ladder from	MP 54.3 WB	13:43:00	Respd: 3/6/2019 14:09	N/A	N/A					
	Lanes)	IVIF 34.3 VV D	13.43.00	Actual: 0.43 Hours							
	Debris	US36	3/6/2019	Reqd: 1 Hours							
GP1.1	(Cleared Traffic Cone		12:02:00	Respd: 3/6/2019 12:26	N/A	N/A					
	from Lanes)	MP 45.9 WB	12.02.00	Actual: 0.40 Hours							
		IOE	3/8/2019			Reqd: 6 Months					
ML1.2	Pavement	I25	12:20:00	N/A	N/A	Respd:					
	(I-25 Reversible Lanes)	MP 212-217	12:20:00			Actual: In Progress					
	Debris	LICOC	2/0/2040	Reqd: 1 Hours							
GP1.1	(Cleared Box from	US36	3/8/2019	Respd: 3/8/2019 22:03	N/A	N/A					
	Lanes)	MP 56.4 WB	21:17:00	Actual: 0.76 Hours							
	Debris	LICOC	2/0/0040	Reqd: 1 Hours							
GP1.1	(Cleared Mattress from	US36	3/9/2019	Respd: 3/9/2019 10:20	N/A	N/A					
	Lanes)	MP 56.5 EB	10:00:00	Actual: 0.33 Hours							
	Dorrior	LICOC	2/42/2040			Reqd: 6 Months					
ML5.1	Barrier	US36	3/13/2019	N/A	N/A	Respd: 4/4/2019 13:30					
	(Impact Damage)	MP 49.2 WB	10:15:00			Actual: 0.74					
	Debris	11000	0/40/0040	Regd: 1 Hours							
GP1.1	(Cleared Insulation	US36	3/13/2019	Respd: 3/13/2019 10:50	N/A	N/A					
	from Lanes)	MP 50.4 WB	10:32:00	Actual: 0.30 Hours							
	Debris	11000	0/40/0040	Regd: 1 Hours							
GP1.1	(Cleared Box from	US36	3/13/2019	Respd: 3/13/2019 08:04	N/A	N/A					
	` Lanes)	MP 48.0 WB	07:50:00	Actual: 0.23 Hours							
	Debris	11000	0/4.4/004.0	Reqd: 1 Hours							
GP1.1	(Cleared Vent Cover	US36	3/14/2019	Respd: 3/14/2019 09:24	N/A	N/A					
	from Lanes)	MP 56.9 EB	08:48:00	Actual: 0.60 Hours		1					
	Debris	11000	0/45/0045	Regd: 1 Hours							
GP1.1	(Cleared Chair from	US36	3/15/2019	Respd: 3/15/2019 14:15	N/A	N/A					
	Lanes)	MP 57.30 EB	13:25:00	Actual: 0.83 Hours	***	7					
			1	Regd: 1 Hours		1					
GP1 1	Debris	US36	3/15/2019		N/A	N/A					
GP1.1	Debris (Cleared Fence	US36 MP 43.60 EB	3/15/2019 14:15:00	Respd: 3/15/2019 14:29	N/A	N/A					
GP1.1	Debris (Cleared Fence Material from Lanes)	MP 43.60 EB	14:15:00	Respd: 3/15/2019 14:29 Actual: 0.23 Hours	N/A	N/A					
GP1.1	Debris (Cleared Fence			Respd: 3/15/2019 14:29	N/A N/A	N/A N/A					





Element				Response to Defects						
Category	Description	Location	BRS Notified	Categ	Category 2					
Category				Hazard Mitigation	Permanent Remedy	Permanent Repair				
GP1.1	Debris (Cleared Debris from	US36	3/21/2019	Reqd: 1 Hours Respd: 3/21/2019 17:55	N/A	N/A				
	Lanes)	MP 50.1 EB	17:23:00	Actual: 0.53 Hours						
GP1.1	Debris (Cleared Debris from Lanes)	US36 MP 44.6 EB	3/22/2019 05:38:00	Reqd: 1 Hours Respd: 3/22/2019 06:15 Actual: 0.61 Hours	N/A	N/A				
GP1.1	Debris (Cleared Debris from Lanes)	US36 MP 53.10 WB	3/26/2019 17:43:00	Reqd: 1 Hours Respd: 3/26/2019 18:05 Actual: 0.36 Hours	N/A	N/A				
GP1.1	Debris (Cleared Mattress from Lanes)	US36 MP 54.40 EB	3/28/2019 08:07:00	Reqd: 1 Hours Respd: 3/28/2019 08:41 Actual: 0.56 Hours	N/A	N/A				
GP1.1	Debris (Cleared Traffic Cone from Lanes)	US36 MP 52.6 WB	3/29/2019 05:03:00	Reqd: 1 Hours Respd: 3/29/2019 05:15 Actual: 0.19 Hours	N/A	N/A				

All items were completed within the required response time. Items that are *In Progress* are still within the allowed response time.

F. Detailed Results of All Inspections, Assessments, and Testing Activities

During this reporting period there were no special inspections, assessments, or testing results outside normal operating condition.

G. Monthly Toll System Performance Reports

Toll system operated within proposed parameters per Ferrovial Services observations.

H. Preventative Maintenance Plan and Progress

Preventative Maintenance work is contingent on Initial Works Package implementation.

I, J. Mean Time between Failure (MTBF), Mean Time To Repair (MTTR)

No Maintained Elements experienced a failure type breakdown this month. Ferrovial Services considers a breakdown to be a failure when the element cannot be used for its intended purpose until repaired.